



Floral



Floral was designed three years after Coral light, based on a geometric polyhedra forms. Floral was designed to offer a softer more decorative offering alongside Coral which is more structured.

The plywood finish can be all natural or painted creating a wide range of colour options. Floral comes in a range of sizes to suit any home or building.





Features

Shipped Kitset

Seed System kitset lightshades are on average 1/30th of the volume of the assembled light. This aims to help minimize the effects of shipping and to reduce the design's environmental footprint.

Light sizes

David Trubridge kitset lightshades come in various sizes, making it easy to find the right size to any interior space whether it's small or large.

Compliance

CE

AS/NZS

(Declarations of conformity available on request).

EPD Certified

An EPD is a standardised and verified way of quantifying the environmental impacts of a product, based on a consistent set of rules that have been developed through a stakeholder consultation process.

Care Instructions

All wooden and/or polycarbonate lights are intended for use in dry interior conditions only and can be cleaned with a soft cloth dampened slighty in warm water when the light is switched off. Do not use detergents.

Warranty

This light is warranted for three years from date of purchase for failure of parts.







Technical Data













400mm/16"	600mm/24"	800mm/31"	1000mm/39"	1200mm/47"	1600mm/63"
Diameter: 400mm / 16"	Diameter: 600mm / 24"	Diameter: 800mm / 31"	Diameter: 1000mm / 39"	Diameter: 1200mm / 47"	Diameter: 1600mm / 63"
Weight: 0.4kg / 0.88lb	Weight: 1kg / 2.20lb	Weight: 1.5kg / 3.30lb	Weight: 2.3kg / 5.07lb	Weight: 3.8kg / 8.37lb	Weight: 9kg / 19.84lb
2m / 6.5ft	2m / 6.5ft	2m / 6.5ft	3m / 9.8ft	5m / 16.4ft	5m / 16.4ft
Bamboo plywood (Sourced from FSC	Bamboo plywood (Sourced from FSC	Bamboo plywood (Sourced from FSC	Bamboo plywood (Sourced from FSC	Bamboo plywood (Sourced from FSC	Bamboo plywood (Sourced from FSC
accredited factory)	accredited factory)	accredited factory)	accredited factory)	accredited factory)	accredited factory)
Nylon	Nylon	Nylon	Nylon	Nylon	Aluminium
Hangs on cord	Hangs on cord	Hangs on cord	1 x Suspension Wire	1 x Suspension Wire	1 x Suspension Wire
290mm x 170mm x 85mm 11" x 7" x 3" 0.004m ³ / 0.141ft ³ 0.7kg / 1.54lb	385mm x 215mm x 105mm 15" x 8" x 4" 0.009m³ / 0.317ft³ 1.4kg / 3.00lb	500mm x 280mm x 100mm 20" x 11" x 4" 0.014m³ / 0.494ft³ 2.3kg / 5.1lb	400mm x 310mm x 125mm 16" x 12" x 5" 0.016m³ / 0.565ft³ 3.2kg / 7.1lb	365mm x 425mm x 125mm 14" x 17" x 5" 0.019m³ / 0.671ft³ 4.2kg / 9.25lb	470mm x 395mm x 180mm 19" x 16" x 7" 0.033m³ / 1.165ft³ 9.5kg / 20.94lb

^{*}Black comes with black cordset and fasteners. All others come with white cordset and clear fasteners. Custom lengths available on request.

Dimension

Cordset³

aterial

asteners

Suspension

Packagin

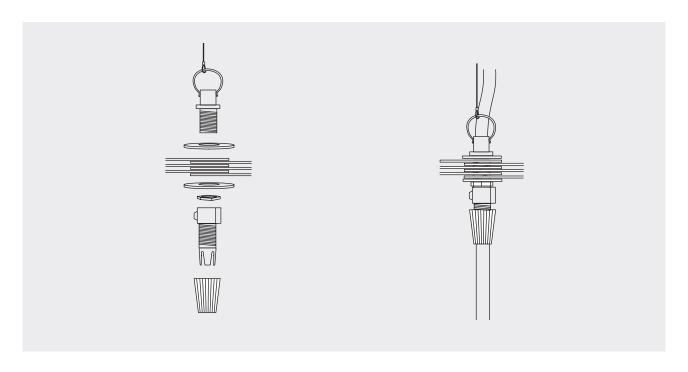
Installation 1000mm/39" 1200mm/47" 1600mm/63"

Fixings for cone gripper(fixing screws NOT SUPPLIED).

Note: Choose appropriate hardware to attach base plate (Fig.1) to ceiling substrate.




Fig 1. Base Plate



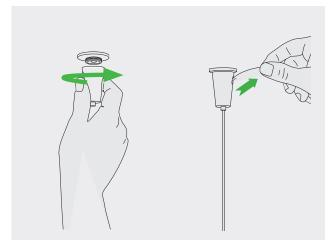
Step 1.
Follow the order of each component in diagram. Adjust the bulb / lamp to mid way in the pendant lightshade shown in Step 2 and then tighten.



Step 2.
Unscrew baseplate.



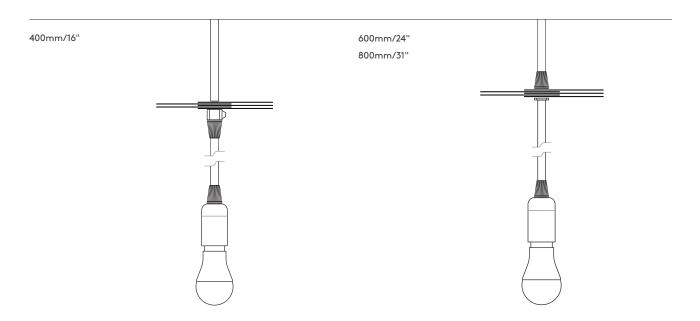
Step 3.
Use appropriate fixing screw to mount base plate (Fig.1).



Step 4.

Remove cable from cone. Screw cone back onto baseplate. Re-insert cable and level light. Once desired position is set, trim excess cable.

Diagrams



North America: E26, Max 60 Watts

120v AC 60hz

Rest of World: E14, Max 60 Watts

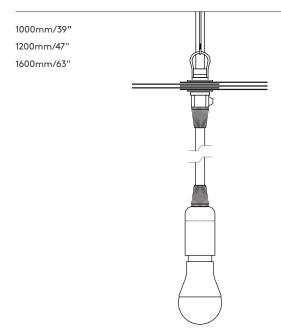
230-240v AC 50hz

North America: E26, Max 60 Watts

120v AC 60hz

Rest of World: E27, Max 60 Watts

230-240v AC 50hz

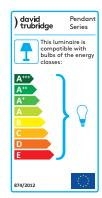


North America: E26, Max 60 Watts

120v AC 60hz

Rest of World: E27, Max 60 Watts

230-240v AC 50hz



Finish Choices



Bamboo

All bamboo (our primary material) is secondary product, from renewable forests in China grown as a food source. We have visited these plantations and are satisfied with the quality of their systems.



Painted Lights

We use an acrylic low VOC (volatile organic compound) paint that is made in New Zealand. Colour swatches are available in all retailers. See the Resene website for more info. www.resene.co.nz





Bamboo

Aqua







Lime Red

Orange







Blue

Pink Black 1 Side (Outside)







Black 1 Side (Inside)

Black 2 Sides

White 1 Side



White 2 Sides



New Zealand Showroom/Head office

Contact

+64 6 6500 204 info@davidtrubridge.com Address

Corner Station Road & Groome Place, Whakatu, Hastings, Hawkes Bay, New Zealand