Discrete Phase Approach for Nanofluids Flow in Pipe

Goutam Saha and Manosh C. Paul*

Abstract— Nanofluid is known as a new generation of fluid and it has been introduced almost several decades ago. But its effectiveness in practical thermal engineering applications has started to diminish with time due to the several factors such as physical instability, complex procedure for production of nanofluids and its cost, instability of suspension of nanoparticles into a base fluid, choice of thermophysical properties and reliability of nanofluids. To overcome these problems, two different phases such as a base fluid (water) and nanoparticles can be considered instead of a typical nanofluid which actually acts like a fluid-solid mixture. However, the interaction between the fluid and particles needs to be investigated to assess its performance. In the present work, Eulerian-Lagrangian discrete phase model has been used with temperature dependent thermophysical properties of the base fluid (water) and nanoparticles to study the thermal performance behaviour of Al₂O₃ and TiO₂ nanoparticles inside a horizontal pipe within the transition to turbulent flow regimes. SST $\kappa - \omega$ and Realizable $\kappa - \epsilon$ models are considered for the modelling of transition and turbulent flow fields respectively with an enhanced near wall treatment. Results reveal that the different phases for water and nanoparticles can be used instead of a nanofluid and no thermophysical properties of nanofluid are needed to explain such behaviour. Also, it is found that the enhancement of heat transfer rate is feasible and such enhancement is fully dependent of the thermal conductivity of nanoparticles as well as nanoparticles size diameters and volume concentrations.

Keywords— Nanofluid, Thermophoretic force, Saffman's Lift force, heat transfer, thermal performance factor.

I. Introduction

In the area of thermal science and engineering, various techniques to enhance the heat transfer rate have been applied by researchers and recently nanotechnology also brings new and advanced solutions to this. In many engineering applications, the major limitation of enhancement of heat transfer rate is found to be the low thermal conductivity of conventional fluids such as water, air, engine oil and ethylene glycol. Thus, to improve the heat transfer solid particles of micro/mili-size into base fluids were added by Wang et al. [1], Lenert et al.[2]. But in real life applications, these micro/milisize particles cause several problems such as clogging, erosion, quick settlement into the base fluid, and rapid decrease of pressure drops. In order to achieve heat transfer enhancement, a new generation of fluid called nanofluid is introduced and various applications of this fluid are highlighed in the recent study of Saha and Paul [3].

Also, several experimental and numerical investigations have been carried out on laminar to turbulent forced convection nanofluid flow in circular pipe using both single phase and multi-phase models as reported in Saha and Paul [3-5].

Systems, Power and Energy Research Division, School of Engineering, University of Glasgow, Glasgow G12 8QQ, UK

Very recently, He et al. [6] investigated experimentally and numerically the heat transfer behaviour of laminar TiO₂-H₂O nanofluid flow in a horizontal circular pipe using Eulerian-Lagrangian discrete phase model. A similar investigation was carried out by Bianco et al. [7] and Moraveji and Esmaeili [8] on laminar forced convection Al₂O₃-H₂O nanofluid flow using single phase and Eulerian-Lagrangian discrete phase models with constant and temperature dependent properties. A comparison was made between the results obtained by the two models and found that the maximum deviation of average heat transfer coefficient is only 10 to 11% for the volume concentration of 4%. Earlier, single phase and Eulerian-Eulerian mixture modelling approaches have been discussed in Saha and Paul [3-5]. They investigated the effect of nanoparticles size diameter and Brownian motion of nanoparticles of Al₂O₃-H₂O and TiO₂-H₂O nanofluids in a circular pipe within the transition and turbulent flow regimes.

Review of the above literature indicates that the different types of thermophysical properties of nanofluids commonly used in single-phase and Eulerian-Eulerian mixture models play an important role to examine their hydrodynamic and thermal performances. Eulerian-Lagrangian discrete phase model (DPM), on the other hand, is fully independent to the thermophysical properties of nanofluids and two separate phases such as a continuum fluid phase (water) and a discrete nanoparticle phase are used in this model. DPM has shown a success in laminar nanofluid flow through a pipe [6-8], but no attention has been made to date to investigate its performance in transition to turbulent flow regimes. The aim of the present work is therefore to investigate this for Al_2O_3 and TiO_2 nanoparticles.

An axi-symmetric model is considered to describe the characteristics of nanoparticles flowing through a straight circular pipe under a constant heat flux boundary condition. It consists of a pipe with length L of 1.0 m and a circular section with diameter, D_h of 0.019 m as shown in Figure 1. The flow and thermal fields are assumed to be axisymmetric with respect to the horizontal plane parallel to the x-axis.

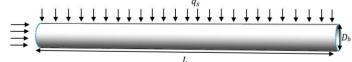


Fig. 1: Schematic diagram of the geometry under consideration

A. Governing Equations

Dimensional steady-state governing equations for the Eulerian-Lagrangian discrete phase model are considered. It is assumed that flow is incompressible and Newtonian. Also, the Boussinesq approximation in the momentum equation, the compression work and the viscous dissipation term in the energy equation are neglected. The governing equations are expressed as follows [9]:



Proc. of the Second Intl. Conf. on Advances In Civil, Structural and Mechanical Engineering- CSM 2014. Copyright © Institute of Research Engineers and Doctors, USA .All rights reserved. ISBN: 978-1-63248-054-5 doi: 10.15224/ 978-1-63248-054-5-59

$$\nabla \cdot \left(\rho \ \vec{V} \right) = 0 \tag{1}$$

$$\nabla \cdot \left(\rho \, \vec{V} \vec{V}\right) = -\nabla P + \nabla \cdot \left(\mu \, \nabla \vec{V}\right) + S_m \tag{2}$$

$$\nabla \cdot \left(\rho \overrightarrow{V} C_p T \right) = \nabla \cdot (\lambda \nabla T) + S_e \tag{3}$$

$$\frac{d\vec{V}_p}{dt} = F_D(\vec{V} - \vec{V}_p) \tag{4}$$

$$\rho C_p \frac{dT_p}{dt} = \frac{6h}{D_h} (T - T_p) \tag{5}$$

where Eq. (4) and (5) represent the Lagrangian form of particle momentum and energy equation. Also \vec{V}_p and T_p are the nanoparticle velocity and temperature respectively and ρ_p is the density of the nanoparticles.

The drag coefficient F_D is defined as [9]:

$$F_D = \frac{18 \,\mu_f}{\rho_p d_p^2 \,C_c} \tag{6}$$

where the factor C_c is known as the Cunningham correction which can be defined as [9]:

$$C_c = 1 + \frac{2\lambda_{mp}}{d_p} \left(1.257 + 0.4 \, e^{-(1.1 \, d_p/2\lambda_{mp})} \right) \tag{7}$$

where λ_{mp} is the nanoparticle mean free path and μ_f is the dynamic viscosity of base fluid.

The heat transfer coefficient h is developed using the Ranz and Marshall correlation which is written as [9]:

$$Nu = \frac{hd_p}{\lambda_f} = 2.0 + 0.6 Re_d^{0.5} Pr^{1/3}$$
 (8)

where d_p is the nanoparticle diameter (m), λ_f is the thermal conductivity of base fluid (W/m-K), Re_d is the nanoparticle Reynolds number and Pr is the Prandtl number of the base fluid.

Also, the source term S_m and S_e are defined as [9]:

$$S_m = \sum_{pp} \frac{m_p}{\delta V} \frac{d\vec{V}_p}{dt} \tag{9}$$

$$S_e = \sum_{pp} \frac{m_p C_p}{\delta V} \frac{dT_p}{dt} \tag{10}$$

B. Transition Modeling

SST $\kappa-\omega$ transitional model [10] is used and a detailed investigation was carried out in Saha and Paul [5] to assess its suitability in transitional nanofluid simulations. The equations for the kinetic energy (κ) and specific dissipation rate of kinetic energy (ω) used in the SST $\kappa-\omega$ transitional model are given by

$$div(\rho\kappa\vec{V}) = div\left\{\left(\mu + \frac{\mu_t}{\sigma_k}\right) \operatorname{grad}\kappa\right\}$$

$$-\rho\kappa\omega \beta_1 + G_{\kappa}$$
(11)

$$-\rho\kappa\omega \beta_{1} + G_{\kappa}$$

$$div(\rho\omega\vec{V}) = div\left\{\left(\mu + \frac{\mu_{t}}{\sigma_{\omega}}\right) \operatorname{grad}\omega\right\}$$

$$+ \frac{2(1 - F_{1})\rho \sigma_{\omega,2} \operatorname{grad}\omega \operatorname{grad}\kappa}{\omega} - \rho\omega^{2}\beta_{2} + G_{\omega}$$
(12)

In these equations, G_{κ} represents the generation of turbulence kinetic energy due to the mean velocity gradients, G_{ω} represents the production of ω , σ_k and σ_{ω} are the effective Prandtl numbers for the kinetic energy and specific rate of

dissipation, respectively; and the turbulent viscosity μ_t is modelled as

$$\mu_t = \frac{\rho \kappa}{\omega} \frac{1}{max\left(\frac{1}{\alpha^*}, \frac{SF_2}{\alpha_1 \omega}\right)}$$
(13)

where F_1 and F_2 are the blending functions, S is the strain rate magnitude and α^* is a model constant. Also, the model constants used are $\beta_1 = 0.075$, $\beta_2 = 0.0828$, $\alpha_1 = 0.31$, $\sigma_k = 1.0$ and $\sigma_{\omega} = 1.168$. Further information is available in Fluent [9] for transitional modelling.

c. Turbulent Modeling

Realizable $\kappa - \epsilon$ turbulence model of Shih *et al.* [11] is used and a detailed investigation was also carried out in Saha and Paul [3] to assess its suitability in turbulent nanofluid simulations. The equations for the turbulent kinetic energy (κ) and dissipation rate of turbulent kinetic energy (ϵ) used in the realizable $\kappa - \epsilon$ turbulent model are given by:

$$div(\rho \vec{V}\kappa) = div\left\{\left(\mu + \frac{\mu_t}{\sigma_k}\right) \operatorname{grad} \kappa\right\}$$

$$+G_{\kappa} - \rho \epsilon$$
(14)

$$div(\rho \vec{V}\epsilon) = div\left\{ \left(\mu + \frac{\mu_t}{\sigma_\epsilon}\right) \operatorname{grad} \epsilon \right\}$$

$$-\rho C_2 \frac{\epsilon^2}{\kappa + \sqrt{\nu \epsilon}} + \rho C_1 S$$
(15)

where

$$C_1 = \max\left[0.43, \frac{\eta}{\eta + 5}\right], \eta = S\frac{\kappa}{\epsilon} \text{ and } S$$
$$= \sqrt{2 S_{ij} S_{ij}}$$
(16)

In these equations, G_{κ} represents the generation of turbulence kinetic energy due to the mean velocity gradients, determined from $\mu_t S^2$ where, S is the modulus of the mean rate-of-strain tensor, σ_k and σ_{ϵ} are the effective Prandtl numbers for turbulent kinetic energy and rate of dissipation, respectively; and μ_t is modelled as

$$\mu_t = \frac{\rho \kappa^2}{\epsilon} \left(A_0 + A_s \frac{\kappa U^*}{\epsilon} \right)^{-1} \tag{17}$$

where A_0 and A_s are the model constants. Other model constants are $C_2 = 1.9$, $\sigma_k = 1.0$ and $\sigma_{\epsilon} = 1.2$ as reported in [9].

D. Boundary Conditions

At the pipe inlet, a uniform profile of velocity and temperature, $T_{in} = 293$, is used. Turbulent intensity, I, for the transitional cases remains constant while it is determined by $I = 0.16 Re^{-1/8}$ for the turbulent cases. A hydraulic diameter, $D_h = 0.019 m$, is also used. At the pipe outlet, a static gauge pressure, $p_{gauge} = 0$ is specified. On the pipe wall, a no-slip boundary condition is introduced with a uniform heat flux condition. Further details about the boundary conditions of the Eulerian-Lagrangian discrete phase model are given in Fluent [9]. Also, the details of the temperature dependent physical properties of the base fluid (water) and Al_2O_3 and TiO_2 nanoparticles are given in Saha and Paul [3].



E. Numerical Procedure

The governing equations for the continuity, momentum, energy and other scalars are non-linear and coupled. These non-linear equations along with the suitable boundary conditions are discretised and then solved by using Finite volume method. Further information about the numerical scheme is given in [9]. The convergence criterion of solutions is set to be 10^{-8} . Moreover, several numerical simulations have been performed to justify the consistency of the present solutions and appropriate arrangement of grid points relevant to resolve the flow and thermal field in the horizontal circular pipe is found. The details of the grid sensitivity test are also given in Saha and Paul [3, 5]. In order to validate the present numerical results for the base fluid (water), first the local Nusselt number for the fully developed laminar flow under the constant heat flux boundary condition is compared with the correlation of Shah and London [12] and experimental result of Kim et al. [13] as shown in Fig. 2. Then the fully developed radial velocity and turbulent kinetic energy profile for Re = 21800 and Pr = 7.04 have been validated against the experimental data as well as correlations. Finally, additional validation has been performed using the numerical results of Darcy friction factor and average Nusselt number against the existing correlations for different Refrom 2300 to 100×10^3 and Pr = 7.04.

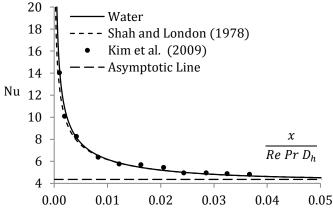


Figure 2: Comparison between the present result with Shah and London [12] and Kim *et al.* [13] of local Nusselt number for water under fully developed laminar flow regime

A good agreement was observed and thus this helps us to continue the further investigations. The details of these results are given in Saha and Paul [3, 5].

п. Results and Discussion

Numerical investigations are carried out using the Al_2O_3 - H_2O and TiO_2 - H_2O nanofluids, with the following parameters: Reynolds number from Re = 250 to 1200 (Laminar flow regime), Re = 2300 to 10×10^3 (Transition flow regime) and $Re = 10 \times 10^3$ to 100×10^3 (Turbulent flow regime), Prandtl number from 7 to 10, nanoparticles volume concentration of 1 to 6%, and diameter of nanoparticles of $100 \ nm$. In the following, the performance of Al_2O_3 and

TiO₂ nanoparticles using the Eulerian-Lagrangian discrete phase model have been presented and discussed.

A. Average shear stress coefficient ratio

Figure 3 shows the variation of average shear stress coefficient ratio with Reynolds number for Al₂O₃ and TiO₂ nanoparticles. Results reveal that the average shear stress coefficient ratio has enhanced with an increase in the nanoparticles volume concentration. This is due to the effects of increase of nanofluid dynamic viscosity or pressure drop in the nanofluids. It is found that the Reynolds number has an insignificant effect on the enhancement of average shear stress coefficient ratio for any value of χ . It is also seen from the figure that the average shear stress coefficient ratio of the Al₂O₃ nanoparticles has a value, 1.10, 1.80, 2.80 and 1.12, 1.85, 2.89 for $\gamma = 1\%$, 4% and 6% in the transition and turbulent flow regimes respectively. However, a lower average shear stress coefficient ratio is observed for the TiO₂ nanoparticles. In particular, for the Al₂O₃ nanoparticles in turbulent flow regime, results of the average shear stress coefficient ratio are compared with the works of Maiga et al. [14] and Bianco et al. [15]. Bianco et al. [15] carried out numerical investigation of turbulent flow using Eulerian-Eulerian mixture model whereas Maiga et al. [14] carried out similar investigation using single phase model. From the comparison point of view, it is seen that Eulerian-Lagrangian discrete phase model predicts lower average shear stress coefficient ratio than that obtained by the Eulerian-Eulerian mixture and single phase models. This is reasonable in a sense that the mixture of fluid and nanoparticles behave more like a nanofluid in both the Eulerian-Eulerian mixture and single phase models than in the Eulerian-Lagrangian discrete phase

B. Average heat transfer performance

Figure 4 shows the comparison of the present result with the results of Bianco et al. [7] and Moraveji and Esmaeili [8] for different Al₂O₃-nanoparticles volume concentrations within the laminar flow regime. It is to be note that Bianco et al. [7] and Moraveji and Esmaeili [8] both used Eulerian-Lagrangian discrete phase model. From Fig. 4, it is seen that the results of average Nusselt number for different Reynolds number are in good agreement with the results of Bianco et al. [7] and Moraveji and Esmaeili [8] for temperature dependent properties. Also maximum deviations of 5.12% and 3.80% for $\chi=1\%$, Re=750 and 12.88% and 9.09% for $\chi=4\%$, Re=750 are observed compared with the results of Bianco et al. [7] and Moraveji and Esmaeili [8]. However results of Bianco et al. [7] for $\chi = 4\%$ seems to be inconsistent for Re =500 and Re = 750 respectively, while similar behaviour is also observed by Moraveji and Esmaeili [8] for Re = 750. Furthermore, Figs. 5 and 6 show the variation of average Nusselt number with Reynolds number and nanoparticles volume concentrations using Al₂O₃ and TiO₂ nanoparticles under transition and turbulent flow regimes. Results reveal that average Nusselt number increases with the increase of






Figure 3: Variation of average shear stress coefficient ratio with different Reynolds number for different nanoparticles volume concentration and nanofluids

Reynolds number and such enhancement becomes more pronounced as the nanoparticles volume concentration increases.

It is found that average Nusselt number remains higher than of base fluid (water) at any Reynolds number. This is due to the enhancement of thermal conductivity of nanofluids compared to the low thermal conductivity of the base fluid (water). This is also due to the nanoparticle size and shapes, decrease in boundary layer thickness and delay in boundary layer growth as reported in Saha and Paul [3]. In particular, for Al_2O_3 nanoparticles and volume concentration, $\gamma = 1\%$, 4% and 6% respectively, the maximum enhancement is approximately 1.84%, 13.57% and 25.40% respectively under transition flow regime whereas 4.80%, 18.07% and 31.48% respectively under turbulent flow regime. However, for the TiO_2 nanoparticles and volume concentration, $\chi = 1\%$, 4% and 6% respectively, the maximum enhancement is approximately 1.55%, 8.27% and 18.70% respectively under transition flow regime whereas 3.73%, 13.95% and 24.61% respectively under turbulent flow regime. It is also observed that Al₂O₃ nanoparticles gives higher average Nusselt number than TiO₂ nanoparticles. This is realistic because Al₂O₃ nanoparticles have higher thermal conductivity than that of TiO₂ nanoparticles.

Besides, in Fig. 6, a comparison has been made with the proposed correlations suggested by Pak and Cho [16] and Maiga *et al.* [14] for Al_2O_3 nanoparticles under turbulent flow regime. For $\chi=1\%$ and $10\times10^3\leq Re\leq70\times10^3$, it is observed that the variation between the present results and Pak and Cho [16] correlation is insignificant. But when $Re>70\times10^3$, the values of average Nusselt number tends to differ from

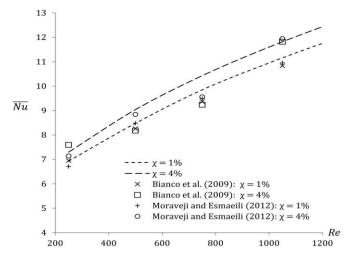


Figure 4: Variation of average Nusselt number with different Reynolds number for different nanoparticles volume concentration and Al₂O₃-H₂O nanofluid under laminar flow regime

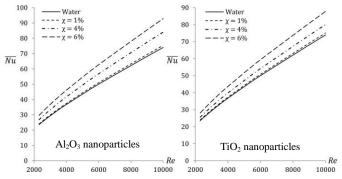


Figure 5: Variation of average Nusselt number with different Reynolds number for different nanoparticles volume concentration and nanofluids under transition flow regime

the correlation of Pak and Cho [16] and a strong agreement is found with the correlation of Maiga et al. [14]. Also for $\chi = 4\%$ and 6% and $10 \times 10^3 \le Re \le 40 \times 10^3$, it is also observed that the results of average Nusselt number are in good agreement with Pak and Cho [16], while for $Re > 40 \times$ 10³, present results deviates from the results of Pak and Cho [16] and moves closer to the results of Maiga et al. [14]. But for $\gamma = 6\%$ and $Re > 80 \times 10^3$, an significant deviation is observed with the correlations proposed by Pak and Cho [16] and Maiga et al. [14]. Moreover, a similar trend is observed for TiO₂ nanoparticles using Eulerian-Lagrangian discrete phase model. The reason behind such behaviour of both Al₂O₃ and TiO₂ nanoparticles is due to augmentation of velocity of the different phases for the increase of Reynolds numbers and the strong interaction between the fluid particles and nanoparticles. This is also due to the strong coupling between the fluid and nanoparticles phases as well.

c. Conclusion

In this present work, Eulerian-Lagrangian discrete phase model has been introduced to investigate the thermal performance of Al₂O₃ and TiO₂ nanoparticles in pipe with temperature dependent properties under transition to turbulent



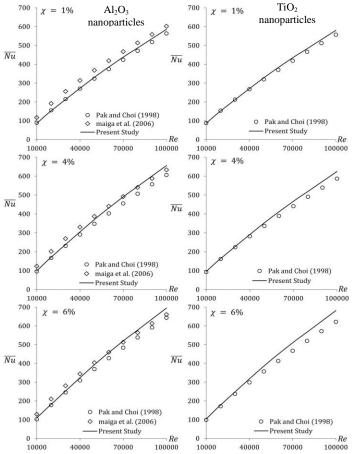


Figure 6: Variation of average Nusselt number with different Reynolds number for different nanoparticles volume concentration and nanofluids under turbulent flow regime

flow regimes. According to our findings, the following conclusion are made and summarised as follows:

- (1) It was seen that for $\chi = 4\%$ and 6% and $10 \times 10^3 \le Re \le 40 \times 10^3$, the results of heat transfer rate are very close to the experimental results of Pak and Cho [16], however for $Re > 40 \times 10^3$, results deviates from Pak and Cho [16] correlation and moves close to the numerical correlation of Maiga *et al.* [14].
- (2) It was also seen that average shear stress coefficient ratio becomes inferior for high nanoparticles volume concentration compared with the results of single and multiphase mixture models.
- (3) Higher heat transfer enhancement was observed for Al_2O_3 nanoparticles than TiO_2 nanoparticles for all Re and χ .

Finally, it is seen that performance of DPM is excellent without using information about the behaviour of nanofluid and its thermophysical properties. Since this model only requires physical properties of base fluid (water) and nanoparticles, this approach has opened a new platform to study the behaviour of new mixture which is used in this model. At the end, more experimental research is necessary to understand the performance of new mixture.

References

- [1] X. Wang, J. Niu, Y. Li, X. Wang, B. Chen, R. Zeng, Q. Song, and Y. Zhang, "Flow and heat transfer behaviors of phase change material slurries in a horizontal circular tube", International Journal of Heat and Mass Transfer, vol. 50, pp. 2480-2491, 2007.
- [2] A. Lenert, Y. Nama, B.S. Yilbas and E.N. Wang, "Focusing of phase change microparticles for local heat transfer enhancement in laminar flows", International Journal of Heat and Mass Transfer, vol. 56, pp. 380-389, 2013.
- [3] G. Saha and M.C. Paul, "Numerical analysis of heat transfer behaviour of water based Al₂O₃ and TiO₂ nanofluids in a circular pipe under the turbulent flow condition", International Communications in Heat and Mass Transfer, vol. 56, pp. 96-108, 2014.
- [4] G. Saha and M.C. Paul, "Numerical study on heat transfer and entropy generation analysis of turbulent mixed convection flow of Al₂O₃-water and TiO₂-water nanofluids in a circular pipe using two-phase mixture model", International Communications in Heat and Mass Transfer, 2014. (Accepted)
- [5] G. Saha and M.C. Paul, "Transition nanofluids flow in pipe using single phase and multi-phase mixture models", (2014). (In Preparation)
- [6] Y. He, Y. Mena, Y. Zhao, H. Lu and Y. Ding, "Numerical investigation into the convective heat transfer of TiO₂ nanofluids flowing through a straight tube under the laminar flow conditions", Applied Thermal Engineering, vol. 29, pp. 1965–1972, 2009.
- [7] V. Bianco, F. Chiacchio, O. Manca and S. Nardini, "Numerical investigation of nanofluids forced convection in circular tubes", Applied Thermal Engineering, vol. 29, pp. 3632–3642, 2009.
- [8] M.K. Moraveji and E. Esmaeili, "Comparison between single-phase and two-phases CFD modeling of laminar forced convection flow of nanofluids in a circular tube under constant heat flux", International Communications in Heat and Mass Transfer, vol. 39, pp. 1297–1302, 2012
- [9] Fluent 6.3 user guide, Fluent Inc., Lebanon, 2006.
- [10] F.R. Menter, "Two-equation eddy-viscosity turbulence models for engineering applications", AIAA Journal, vol. 32, pp. 1598-1605, 1994.
- [11] T.H. Shih, W.W. Liou, A. Shabbir, Z. Yang and J. Zhu, "A new k-ε eddy viscosity model for high Reynolds number turbulent flows", Computational Fluids, vol. 24, pp. 227-238, 1995.
- [12] R.K. Shah and A.L. London, "Laminar flow forced convection in ducts", Supplement 1 to Advances in Heat Transfer, Academic Press, New York, 1978.
- [13] D. Kim, Y. Kwon, Y. Cho, C. Li, S. Choeong, Y. Hwang, J. Lee, D. Hong and S. Moon, "Convection heat transfer characteristics of nanofluids under laminar and turbulent flow conditions", Current Applied Physics, vol. 9, pp. e119–e123, 2009.
- [14] S.E.B. Maiga, C.T. Nguyen, N. Galanis, G. Roy, T. Mare and M. Coqueux, "Heat transfer enhancement in turbulent tube flow using Al₂O₃ nanoparticle suspension", International Journal of Numerical Methods for Heat and Fluid Flow, vol. 16, pp. 275-292, 2006.
- [15] V. Bianco, O. Manca and S. Nardini, "Numerical investigation on nanofluids turbulent convection heat transfer inside a circular tube", International Journal of Thermal Sciences, vol. 50, pp. 341-349, 2011.
- [16] B.C. Pak and Y.I. Cho, "Hydrodynamic and heat transfer study of dispersed fluids with submicron metallic oxide particles", Experimental Heat Transfer, vol. 11, pp. 151-170, 1998.
- [17] J. Buongiorno, "Convective transport in nanofluids", Journal of Heat Transfer, vol. 128, pp. 240-250, 2006.

About Author(s):



Goutam Saha is doing PhD in Mechanical Engineering at University of Glasgow. His research interests are Computational fluid dynamics, nanofluids, fuzzy mathematics and numerical analysis.



Manosh Paul* (CEng MIMechE FHEA) is a Senior Lecturer in Thermofluids at Mechanical Engineering and a member of the Systems, Power & Energy Research Division within the School of Engineering of the University of Glasgow. He has been active in research in Thermofluids and CFD for the last 15 years. He is an author (or co-author) of over 70 refereed papers published in leading international journals and conference proceedings. He currently serves as a member of the editorial board of several international journals.

