Model of Sender Node Extra Energy Savings Achievable in MANET against Direct Node-to-Node Transmission Using Location-Aware Transmission in Ubicomp.

M. Kaleem GALAMALI, Assoc. Prof Nawaz MOHAMUDALLY

Abstract – Ouite extensive research is ongoing concerning enhancement of location tracking in Mobile environment and significant development have been put forward [35-50]. As and when new components for Mobile network are put forward, new functionalities will be devised or ways of doing existing activities will be improved. MAUC, however, still lacks the software engineering approaches into metrics and models development to sustain predictability and govern future investments of resources for development and further research [2]. One particular sub-area within the area of energy considerations in ubicomp is modelling of sender node energy savings using location-aware MANET transmission provided in another paper [14]. The next set of investigation involves quantifying and modelling the extra energy savings achievable against Direct Node-to-Node transmission, the pattern of trend for this extra savings under different sets of node densities and method of predicting the trend equations for use in predictive probability calculations.

The area of modelling in ubicomp involves much work and this paper adds to this area and will be used by designers to formulate better ubicomp architectures and components. This paper is a follow-up of previous papers [1-15] with more emphasis from papers [2, 14].

Key terms: Ubicomp- Ubiquitous Computing, MAUC-Mobile and Ubiquitous Computing, SLNTNES- Sender Less Node-to-Node Energy Savings, MANET- Mobile Adhoc Network, CBR- Constant Bit Rate, BRE- Basic Reference Energy.

M. Kaleem GALAMALI, University of Technology Mauritius (student) Mauritius

Assoc. Prof Nawaz Mohamudally University of Technology Mauritius, Mauritius

1. Introduction

Energy consumption in MAUC is affected by several factors [2]. A major factor remains that energy for transmission varies proportional to the square of distance between sender and receiver. Additional factors may include types of transmission, whereby 2 types are of concern here: direct node-to-node transmission [2] and MANET transmission at different node densities [14].

Many researchers put forward that use of MANETs help in saving energy [51]. A plausible model for energy savings in MANET is provided in paper [14].

The question which will demarcate which of the two above mentioned types of transmission saves more energy in the event that MANET intermediate nodes are supplied as infrastructure and their energy consumptions are not of concern from sender's perspective remains: "How much extra energy savings does the sender node achieve for CBR transmission in MAANET transmission compared to direct node-tonode transmission?". Additional questions include:

- Which node densities give less good performance in MANET than in direct node-to-node transmission?
- ➤ Which node densities give better performance in MANET than in direct node-to-node transmission?
- ➤ Is a break-even point between the two parts above conceivable?

This study derived from 2 previous studies [2, 14] and results presented here remain empirical based.

The key contributions of this paper is firstly, the development of a new metric SLNTNES (derived from other metrics), including its definition and rationale, and secondly, the model of trend put forward for the metric SLNTNES with results for varying node densities from 7 until 56. The model suggested in this paper is the normal distribution model (with some positive skewness). The rest of this paper is organised as follows: section 2- New Derived Metric- Sender Less Node-to-Node Energy Savings, section 3-SLNTNES Trend Assessment over Varying Node Numbers, 4- Conclusion and References.

2. New Derived Metric: Sender Less Node-to-Node Energy Savings (SLNTNES).

As stated in previous research [14], the term BRE is used here also. BRE is the amount of energy spent by a sender in direct node-to-node transmission if all CBR packets were transmitted at maximum distance noted between sender and receiver.



SLNTNES is hence defined as the percentage savings achieved by the sender node only, in MANET (gauged against the BRE) less the percentage savings achieved by sender node in Direct node-to-node transmission (also gauged against the BRE).

SLNTNES value may be 0, as it would imply that the sender is using exactly same energy in MANET as in direct node-to-node transmission. The plausible case for this scenario is that the receiver is also the closest neighbour to the sender for the whole transmission duration, hence despite MANET transmission, the situation is reduced to direct node-to-node transmission.

SLNTNES value cannot be below 0, since the worst case reduction of the situation is until direct node-to-node transmission and nothing below this situation.

3. SLNTNES Trend Assessment over Varying Node Numbers.

3.0 Major Observations.

The trends for SLNTNES achieved for node numbers 7-56 tend to follow a normal distribution of the form:

F(x) = b*(1/(a*sqrt(2*pi)))*exp(-(x-c)*(x-c)/2*a*a)

It can be read as "a factor 'b' times the equation of a normal curve. Definitely, here, most senders have more energy savings than simple node-to-node energy savings; the smallest value reached is 0 (no negative values), even if % CBR reaching it is below 1%.

The maximum percentage Energy Savings achieved here are also high; 98 % for node number 7, 100% (i.e. 99.5% up to below 100) for others, though they are reached by under 1% of CBRs.

The % Energy Savings up to which 95% CBR is found has shown an increase with increasing node number. The mean value, c, has depicted an increasing trend with increasing node numbers.

3.1 Tabular Summary of Results.

A tabular summary for results of equations of curves (F(x)) observed here is shown below. Column headings are: A \rightarrow node number, B \rightarrow Value of parameter a, C \rightarrow Value of parameter b, D \rightarrow Value of parameter c, E \rightarrow reduced Chi-square value of plot, F \rightarrow Corresponding figure number.


Α	В	С	D	Е	F
7	0.115 094	1.121 7	23.610 3	0.175 542	1
8	0.098 575 6	0.849 813	24.949 6	0.184 537	2

		-	-		
9	0.099 947 2	0.867 104	0.183 479	0.183 479	3
10	0.104 697	0.916 545	26.991 5	0.193 832	4
11	0.103 344	0.894 319	27.462 2	0.163 059	5
12	0.101 172	0863 583	27.835 4	0.153 64	6
13	0.102 503	0.884 31	28.164 1	0.191 423	7
14	0.102 328	0.881 492	28.441 3	0.193 181	8
15	0.102 189	0.878 639	28.696 3	0.204 202	9
16	0.103 407	0.893 325	28.777 4	0.206 374	10
17	0.102 78	0.883 308	29.154 8	0.211 211	11
18	0.103 352	0.890 601	29.313 2	0.206 604	12
19	0.103 6	0.892 506	29.404	0.187 203	13
20	0.103 697	0.895 421	29.513 2	0.197 409	14
21	0.103 321	0.888 943	29.621 6	0.195 152	15
22	0.103 562	0.891 98	29.700 2	0.216 898	16
23	0.103 562	0.891 492	29.790 3	0.216 578	17
24	0.103 679	0.893 045	29.871	0.237 072	18
25	0.104 167	0.897 533	29.934 6	0.234 623	19
26	0.105 409	0.912 16	29.963 2	0.218 54	20
27	0.104 949	0.904 579	30.066 6	0.220 081	21
28	0.105 686	0.915 497	30.116 1	0.233 553	22
29	0.105 071	0.905 932	30.200 1	0.223 627	23
30	0.105 313	0.909 197	30.266 2	0.217 424	24
31	0.103 479	0.884 986	30.285 6	0.210 636	25
32	0.103 197	0.880 918	30.352 7	0.205 128	26
33	0.103 841	0.889 367	30.392 3	0.208 168	27
34	0.104 076	0.892 206	30.456 5	0.208 579	28
35	0.104 546	0.899 165	30.488 3	0.206 275	29
36	0.104 962	0.905 061	30.501 2	0.208 291	30
37	0.105 489	0.909 549	30.535 1	0.220 989	31
38	0.105 986	0.915 888	30.569 1	0.227 069	32
39	0.105 783	0.912 838	30.620 7	0.228 045	33
40	0.105 548	0.909 354	30.667 1	0.222 024	34
41	0.105 472	0.906 489	30.719 7	0.222 487	35
42	0.105 813	0.910 789	30.756 1	0.210 435	36
43	0.105 972	0.912 274	30.768 6	0.223 416	37
44	0.106 523	0.919 577	30.778 3	0.231 383	38
45	0.107 021	0.926 194	30.7709	0.241 055	39
46	0.106 734	0.922 029	30.797 3	0.236 187	40
47	0.106 479	0.918 337	30.827 7	0.235 419	41
48	0.106 617	0.919 537	30.829 2	0.234 428	42
49	0.106 812	0.922 495	30.819 2	0.233 775	43
50	0.106 785	0.921 21	30.867 2	0.222 677	44
51	0.106 985	0.923 504	30.872 6	0.225 663	45
52	0.107 069	0.924 597	30.899 5	0.216 707	46
53	0.107 061	0.924 158	30.906 6	0.212 766	47
54	0.107 064	0.924 324	30.908	0.210 324	48
55	0.106 999 5	0.923 337	30.916 8	0.207 359	49
56	0.107 049	0.923 718	30.921 9	0.211 355	50
	.L		.1		

Table 1: results for SLNTNES equations of curves node num 7-56

3.2 Graphical Plots for Results Obtained.

This analysis is performed in gnuplot in Linux.






Figure 1: % cbr for SLNTNES node_number 7 2. Node Number 8



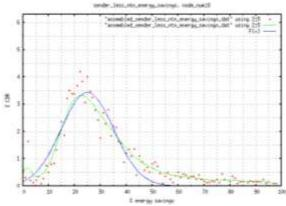


Figure 2: % cbr for SLNTNES node_number 8 *3. Node Number 9*

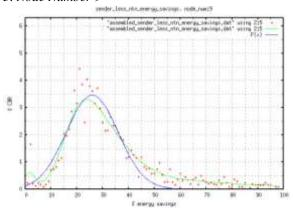



Figure 3: % cbr for SLNTNES node_number 9 4. Node Number 10







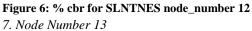


Figure 5: % cbr for SLNTNES node_number 11 6. Node Number 12








Figure 7: % cbr for SLNTNES node_number 13 8. Node Number 14




Figure 8: % cbr for SLNTNES node_number 14 9. Node Number 15




Figure 9: % cbr for SLNTNES node_number 15 10. Node Number 16






Figure 10: % cbr for SLNTNES node_number 16 11. Node Number 17




Figure 11: % cbr for SLNTNES node_number 17 *12. Node Number 18*




Figure 12: % cbr for SLNTNES node_number 18 13. Node Number 19

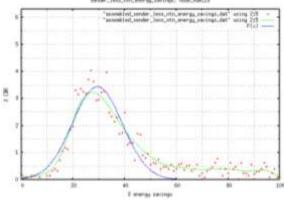
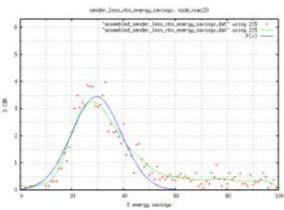


Figure 13: % cbr for SLNTNES node_number 19 14. Node Number 20





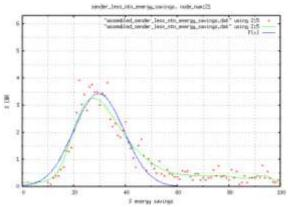


Figure 15: % cbr for SLNTNES node_number 21 16. Node Number 22



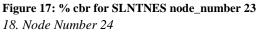


Figure 16: % cbr for SLNTNES node_number 22 *17. Node Number 23*










Figure 18: % cbr for SLNTNES node_number 24 19. Node Number 25





Figure 19: % cbr for SLNTNES node_number 25 20. Node Number 26









Figure 21: % cbr for SLNTNES node_number 27 22. Node Number 28








Figure 23: % cbr for SLNTNES node_number 29 24. Node Number 30

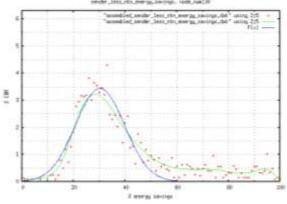



Figure 24: % cbr for SLNTNES node_number 30 25. Node Number 31










Figure 26: % cbr for SLNTNES node_number 32 27. Node Number 33




Figure 27: % cbr for SLNTNES node_number 33 28. Node Number 34

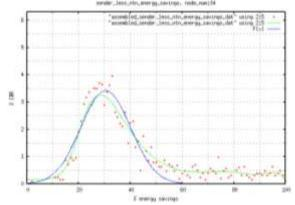


Figure 28: % cbr for SLNTNES node_number 34 29. Node Number 35





Figure 29: % cbr for SLNTNES node_number 35 30. Node Number 36





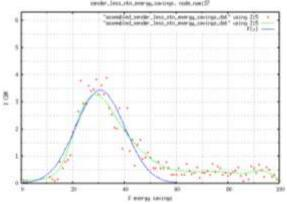


Figure 31: % cbr for SLNTNES node_number 37 32. Node Number 38




Figure 32: % cbr for SLNTNES node_number 38 33. Node Number 39




Figure 33: % cbr for SLNTNES node_number 39 *34. Node Number 40*






Figure 34: % cbr for SLNTNES node_number 40 35. Node Number 41




Figure 35: % cbr for SLNTNES node_number 41 36. Node Number 42

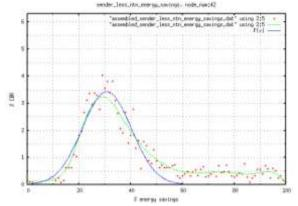


Figure 36: % cbr for SLNTNES node_number 42 *37. Node Number 43*


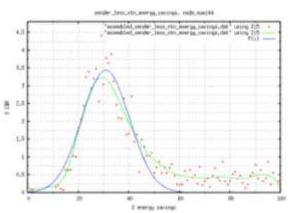


Figure 37: % cbr for SLNTNES node_number 43 38. Node Number 44








Figure 39: % cbr for SLNTNES node_number 45 40. Node Number 46




Figure 40: % cbr for SLNTNES node_number 46 *41. Node Number 47*




Figure 41: % cbr for SLNTNES node_number 47 42. Node Number 48






Figure 42: % cbr for SLNTNES node_number 48 43. Node Number 49




Figure 43: % cbr for SLNTNES node_number 49 44. Node Number 50




Figure 44: % cbr for SLNTNES node_number 50 45. Node Number 51

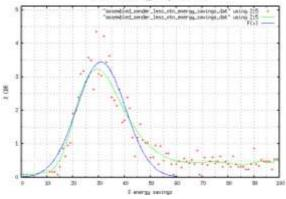



Figure 45: % cbr for SLNTNES node_number 51 46. Node Number 52








Figure 47: % cbr for SLNTNES node_number 53 48. Node Number 54




Figure 48: % cbr for SLNTNES node_number 54 49. Node Number 55




Figure 49: % cbr for SLNTNES node_number 55 *50. Node Number 56*






Figure 50: % cbr for SLNTNES node_number 56

4. Conclusion.

This piece of research was aimed at and has developed a new model of expected trend of sender node extra energy savings achievable in a MANET topography of $300 \times 300 \text{ m}^2$ compared against those achieved in direct node-to-node transmission. This piece of research was derived from previous research with more emphasis from two papers [2, 14]. The model obtained will add to the components to study MANETs for MAUC environment from a software engineering perspective. Again, the result produced is derived from previous empirical results and hence retains the empirical nature. For this study, certain high-end components are assumed as widely available even though they are still subject to research, e.g. lightweight algorithms for location-aware transmission in mobile environments, land-based or infrastructure-based location support with appropriate algorithms and lightweight OS support.

The major conclusion of this study remain that, firstly, if MANET nodes are supplied as infrastructure, a great majority of sending nodes in MANETs with varying node densities will be saving more energy than in direct node-to-node transmission. Secondly, for less than 1 % of CBR does a break-even point between MANET transmission and direct node-to-node transmission and hence may be considered negligible.

The further works identified may include: trend analyses of parameters of equation for the model, formulating method of predictability for metric SLNTNES and its trend and reporting observations of certain values identified.

References

- M. Kaleem GALAMALI, Assoc. Prof Nawaz MOHAMUDALLY, Towards Dependable Pervasive Systems-A Position and Vision Paper, CEET 2014
- [2] M. Kaleem GALAMALI, Assoc. Prof Nawaz MOHAMUDALLY, Model of Energy Savings achievable with Location-aware Node-to-Node Transmission in

UbiComp, CEET 2014

- [3] M. Kaleem GALAMALI, Assoc. Prof Nawaz MOHAMUDALLY, Model of Energy Savings achievable with Location-aware Node-to-Node Transmission in UbiComp Using Location Refresh Intervals, CEET 2014
- [4] M. Kaleem GALAMALI, Assoc. Prof Nawaz MOHAMUDALLY, Model of Energy Savings achievable with Location-aware Transmission in UbiComp Using Relays, CEET 2014
- [5] M. Kaleem GALAMALI, Assoc. Prof Nawaz MOHAMUDALLY, Mathematical modeling of need of exact number of relays to ensure seamless mobility in mobile computing, CEET 2014
- [6] M. Kaleem GALAMALI, Assoc. Prof Nawaz MOHAMUDALLY, Modelling of need for multiple relays for ensuring seamless mobility, CEET 2014
- [7] M. Kaleem GALAMALI, Assoc. Prof Nawaz MOHAMUDALLY, Investigation of prominence of placements of relays in a ubicomp topography,
- [8] M. Kaleem GALAMALI, Assoc. Prof Nawaz MOHAMUDALLY, Model of energy savings achievable with location-aware transmission in ubicomp using optimised number of relays.
- [9] M. Kaleem GALAMALI, Assoc. Prof Nawaz MOHAMUDALLY, Investigation of Prominence of Placements of Optimised Number of Relays in a Ubicomp Topography using Location-Aware Transmission, CEET 2015.
- [10] M. Kaleem GALAMALI, Assoc. Prof Nawaz MOHAMUDALLY, Extending Node Battery Availability in Ubicomp with Location-Aware Transmission, CEET 2015.
- [11] M. Kaleem GALAMALI, Assoc. Prof Nawaz MOHAMUDALLY, Extending Node Battery Availability in Ubicomp with Location-Aware Transmission using Location Refresh Intervals, CEET 2015.
- [12] M. Kaleem GALAMALI, Assoc. Prof Nawaz MOHAMUDALLY, Extending Node Battery Availability in Ubicomp with Location-Aware Transmission using Uniformly Placed Relays, CEET 2015.
- [13] M. Kaleem GALAMALI, Assoc. Prof Nawaz MOHAMUDALLY, Extending Node Battery Availability in Ubicomp with Location-Aware Transmission Using Optimally Placed Relays, CEET 2015.
- [14] M. Kaleem GALAMALI, Assoc. Prof Nawaz MOHAMUDALLY, Model of Sender Node Energy Savings Achievable with Location-Aware MANET Transmission in Ubicomp, ACCN 2016
- [15] M. Kaleem GALAMALI, Assoc. Prof Nawaz MOHAMUDALLY, Model of Overall Node Energy Savings Achievable with Location-Aware MANET Transmission in Ubicomp, ACCN 2016
- [16] Markus Bylund and Zary Segall, Towards seamless mobility with personal servers, 2004.
- [17] Masugi Inoue, Mikio Hasegawa, Nobuo Ryoki and Hiroyuki Morikawa, Context-Based Seamless Network and Application Control, 2004
- [18] Xiang Song, Umakishore Ramachandran, MobiGo: A Middleware for Seamless Mobility, College of Computing Georgia Institute of Technology, Atlanta, GA, USA, August 2007
- [19] Budzisz, Ferrús, R., Brunstrom A., Grinnemo, K, Fracchia, R., Galante, G., and Casadevall, F. Towards transport-layer mobility: Evolution of SCTP multihoming, March 2008
- [20] Paul Dourish & Genevieve Bell, Divining a digital future, 2011.
- [21] Xiang Song, Seamless Mobility In Ubiquitous Computing Environments, PhD Thesis, Georgia Institute of Technology, August 2008
- [22] Kevin O Mahony, Jian Liang, Kieran Delaney, User-Centric Personalization and Autonomous Reconfiguration Across Ubiquitous Computing Environments, NIMBUS Centre Cork Institute of Technology, Cork, Ireland, UBICOMM 2012
- [23] Pablo Vidales, Seamless mobility in 4G systems, *Technical Report, University of Cambridge,* Computer Laboratory, Number 656, November 2005
- [24] João Pedro Sousa and David Garlan, Aura: An Architectural



Framework for User Mobility in Ubiquitous Computing Environments, School of Computer Science, Carnegie Mellon University, USA, *August 2002*

- [25] Dennis Lupiana, Ciaran O'Driscoll, Fredrick Mtenzi, Defining Smart Space in the Context of Ubiquitous Computing, Dublin Institute of Technology, Ireland, Special Issue on ICIT 2009 Conference - Web and Agent Systems, 2009
- [26] N.S.V.Shet1, Prof.K.Chandrasekaran2 and Prof. K.C.Shet3, WAP Based Seamless Roaming In Urban Environment with Wise Handoff Technique, International Journal of UbiComp (IJU), Vol.1, No.4, October 2010
- [27] Yipeng Yu Dan He Weidong Hua Shijian Li Yu Qi Yueming Wang Gang Pan, FlyingBuddy2: A BraincontrolledAssistant for the Handicapped, Zhejiang University, UbiComp'12, September 5-8, 2012.
- [28] Jing Su, James Scott, Pan Hui, Jon Crowcroft, Eyal de Lara Christophe Diot, Ashvin Goel, Meng How Lim, and Eben Upton, Haggle: Seamless Networking for Mobile Applications, 2007
- [29] Rui Han, Moustafa M. Ghanem, Li Guo, Yike Guo*, Michelle Osmond, Enabling cost-aware and adaptive elasticity of multi-tier cloud applications, Future Generation Computer Systems, 2012
- [30] Byrav Ramamurthy, K. K. Ramakrishnan, Rakesh K. Sinha, Cost and Reliability Considerations in Designing the Next-Generation IP over WDM Backbone Networks, 2012.
- [31] Bhavish Aggarwal, Aditya Akella, Ashok Anand, Athula Balachandran, Pushkar Chitnis, Chitra Muthukrishnan, Ram Ramjee and George Varghese, EndRE: An End-System Redundancy Elimination Service for Enterprises, NSDI 2010, San Jose, CA
- [32] Ashok Anand, Vyas Sekar and Aditya Akella, SmartRE: An Architecture for Coordinated Network-wide Redundancy Elimination, SIGCOMM 2009, Barcelona, Spain
- [33] John Breeden II, "Smart-phone battery life could double without better batteries", Nov 14, 2012
- [34] Andy Boxall, "When will your phone battery last as long as your kindle", December 5, 2012.
- [35] Imielinski, T. and Navas, J.C. (1999). GPS-based geographic addressing, routing, and resource discovery. *Comms. ACM*, Vol. 42, No. 4, pp. 86-92.
- [36] Hightower, J. and Borriello, G. (2001). Location Systems for Ubiquitous Computing. *IEEE Computer*, Vol. 34, No. 8, August, pp. 57-66.
- [37] Harter, A., Hopper, A., Steggles, P., Ward, A. and Webster, P. (2002). The Anatomy of a Context-Aware Application. Wireless Networks, Vol. 8, No. 2-3, Mar-May, pp. 187-197.
- [38] Hightower, J., Brumitt, B. and Borriello, G. (2002). The Location Stack: A Layered Model for Location in Ubiquitous Computing. Proceedings of the 4th IEEE Workshop on Mobile Computing Systems & Applications (WMCSA 2002), Callicoon, NY, USA, June, pp. 22-28.
- [39] Graumann, D., Lara, W., Hightower, J. and Borriello, G. (2003). Real-world implementation of the Location Stack: The Universal Location Framework. *Proceedings of the 5th IEEE Workshop on Mobile Computing Systems & Applications (WMCSA 2003)*, Monterey, CA, USA, October, pp. 122-128.
- [40] Ko, Y., & Vaidya, N. H. (2000). Location-aided routing (LAR) in mobile ad hoc networks. Wireless Networks, 6(4), 307-321.
- [41] Liao, W.-H., Tseng, Y.-C., & Sheu, J.-P. (2001). GRID: a fully location-aware routing protocol for mobile ad hoc networks. *Telecommunication Systems*, 18(1), 37-60.
- [42] Kuhn, F., Wattenhofer, R., Zhang, Y., & Zollinger, A. (2003). Geometric ad-hoc routing: of theory and practice. In *Proceedings of the ACM (PODC'03)* (pp. 63-72).
- [43] Jiang, X., & Camp, T. (2002). Review of geocasting protocols for a mobile ad hoc network. In Proceedings of the *Grace Hopper Celebration (GHC)*.
- [44] Ko, Y. & Vaidya, N. H. (1999). Geocasting in mobile ad hoc networks: location-based multicast algorithms. In

Proceedings of the IEEE (WMCSA'99) (pp. 101).

- [45] Mauve, M., Fuler, H., Widmer, J., & Lang, T. (2003). Position-based multicast routing for mobile ad-hoc networks (Technical Report TR-03-004). Department of Computer Science, University of Mannheim.
- [46] Xu, Y., Heidemann, J., & Estrin, D. (2001). Geographyinformed energy conservation for adhoc routing. In *Proceedings of the ACM/IEEE (MOBICOM'01)* (pp. 70-84).
- [47] Hu, Y.-C., Perrig, A., & Johnson, D. (2003). Packet leashes: a defense against wormhole attacks in wireless ad hoc networks. In *Proceedings of the INFOCOM' 03* (pp. 1976-1986).
- [48] Patwari, N., Hero III, A. O., Perkins, M., Correal, N. S., & O'Dea, R. J. (2003). Relative location estimation in wireless sensor networks. *IEEE Transactions on Signal Processing*, 51(8), 2137-2148.
- [49] Baldauf, M., Dustdar, S., & Rosenberg, F. (2007). A Survey on Context Aware Systems. *International Journal of Ad Hoc* and Ubiquitous Computing, Inderscience Publishers. forthcoming. Pre-print from: http://www.vitalab.tuwien.ac.at/~florian/ papers/ijahuc2007.pdf
- [50] Hong, D., Chiu, D.K.W., & Shen, V.Y. (2005). Requirements elicitation for the design of context-aware applications in a ubiquitous environment. In *Proceedings of ICEC'05* (pp. 590-596).
- [51] Neeraj Tantubay, Dinesh Ratan Gautam and Mukesh Kumar Dhariwal, A Review of Power Conservation in Wireless Mobile Ad hoc Network (MANET)", International Journal of computer Science Issues, Vol 8, Issue 4, No 1, July 2011.

About Author (s):

Associate Professor Nawaz Mohamudally works at University of Technology, Mauritius (UTM) and has undertaken supervision of MPhil/PhD Students for many years.



M. Kaleem Galamali is a part-time student (achieved M Phil Transfer on 28.10.2014, currently PhD student) at UTM under supervision of A.P. Nawaz Mohamudally.

